

TRADE UPDATE 2016

Transfers and Transparency

by Irene Pavesi





TRADE UPDATE 2016

Transfers and Transparency

by Irene Pavesi

A publication of the Small Arms Survey, with support from the Department of Foreign Affairs and Trade of Australia



Published in Switzerland by the Small Arms Survey

© Small Arms Survey, Graduate Institute of International and Development Studies, Geneva, 2016

Published in June 2016

All rights reserved. No part of this publication may be reproduced, stored in a retrieval system, or transmitted, in any form or by any means, without the prior permission in writing of the Small Arms Survey, or as expressly permitted by law, or under terms agreed with the appropriate reprographics rights organization. Enquiries concerning reproduction outside the scope of the above should be sent to the Publications Manager, Small Arms Survey, at the address below.

Small Arms Survey

Graduate Institute of International and Development Studies Maison de la Paix, Chemin Eugène-Rigot 2E, 1202 Geneva, Switzerland

Content editor: Glenn McDonald Copy-edited by Tania Inowlocki Proofread by Donald Strachan

Cartography by MAPgrafix Typeset by www.julianknott.com Printed by nbmedia, Geneva, Switzerland Selected icons from Vecteezy.com

Contents

SECTION 1: OVERVIEW AND BACKGROUND

About the Small Arms Survey	8
About the Author	10
Acknowledgements	11
Introduction	12
SECTION 2: TRANSFERS	
Authorized Transfers	20
SECTION 3: TRANSPARENCY	
The Small Arms Trade Transparency Barometer	32
SECTION 4: APPENDICES	
List of Abbreviations	48
Bibliography	49
Endnotes	52
Online Resources	54
Publications	. 56



SECTION 1 Overview and Background





About the Small Arms Survey

The Small Arms Survey is a global centre of excellence whose mandate is to generate impartial, evidence-based, and policy-relevant knowledge on all aspects of small arms and armed violence. It is the principal international source of expertise, information, and analysis on small arms and armed violence issues, and acts as a resource for governments, policy-makers, researchers, and civil society. It is located in Geneva, Switzerland, at the Graduate Institute of International and Development Studies.

Established in 1999, the Survey is supported by the Swiss Federal Department of Foreign Affairs and current or recent contributions from the Governments of Australia, Belgium, Denmark, Finland, France, Germany, the Netherlands, New Zealand, Norway, Sweden, the United Kingdom, and the United States, as well as from the European Union. The centre is grateful for past support received from the Governments of Canada and Spain, as well as from foundations and many bodies within the UN system.





The Survey has an international staff with expertise in security studies, political science, law, economics, development studies, sociology, and criminology, and collaborates with a network of researchers, partner institutions, non-governmental organizations, and governments in more than 50 countries.

Small Arms Survey Maison de la Paix Chemin Eugène-Rigot 2E 1202 Geneva **Switzerland**

T +41 22 908 5777 F +41 22 732 2738 E sas@smallarmssurvey.org

www.smallarmssurvey.org

A full list of Small Arms Survey publications can be found at the end of this report.

About the author

Irene Pavesi is a researcher at the Small Arms Survey. Her research focuses on transparency in the small arms trade and on the measuring and monitoring of violence at the international level.

Since 2012, she has coordinated the production of the Small Arms Trade Transparency Barometer. She coauthored the Trade Update chapters in the 2013 and 2014 editions of the *Small Arms Survey*.

She holds a PhD in criminology and a master's degree in applied social sciences from the Catholic University of the Sacred Heart, Milan.



Acknowledgements

The author would like to express her gratitude to Glenn McDonald for his consistent support and guidance throughout the process; Paul Holtom for his attentive review of this publication and invaluable insights into reporting on small arms and light weapons; Olivia Denonville for her kind assistance with scoring national reports, validation, and fact-checking; and Christelle Rigual for her collaboration on the Transparency Barometer over the past few years and her contribution to the initial stages of this publication. The author also extends thanks to Nic Marsh for providing clarification on UN customs data and to Ingeborg Mork-Knutsen, Juliana Sokolova, Marco Centurione, Michelle Gyeney, Tsvetelina Miteva, Sven Richters, and Vanya Tsutsui for their assistance in translating and scoring national reports.

This report is based on research conducted by the author and the Small Arms Survey. The views and statements expressed in the publication are the sole responsibility of the Small Arms Survey.



Introduction

This Update provides an overview of the international trade in small arms and light weapons in 2013.

The first section of the Update reports on the total values and main categories of small arms¹ transferred by top and major exporters and importers. This section also assesses changes in trade patterns from 2012 to 2013.

The second section presents the 2016 edition of the Small Arms Trade Transparency Barometer, whose methodology and sourcing have been revised. As explained below, the Barometer now includes a new source—the Regional Report on Arms Exports, prepared by of the South Eastern and Eastern Europe Clearinghouse for the Control of Small Arms (SEESAC).

This Update answers the following questions:

Who were the top and major exporters and importers of small arms and light weapons in 2013?

Which top and major exporters are the **most and least transparent**?

Are there significant changes in the values and categories of small arms transferred in 2013 in comparison with 2012?

What were the main changes in small arms trade reporting practices between 2012 and 2013?

The main findings include the following:

- Data reported to UN Comtrade reveals international transfers of small arms by top and major actors worth an estimated USD 5.8 billion in 2013, a 17 per cent increase compared to 2012.
- In 2013, the top exporters of small arms and light weapons (those with annual exports of at least USD 100 million) were (in descending order) the United States, Italy, Germany, Brazil, Austria, South Korea, Turkey, the Russian Federation, the Czech Republic, Israel, Belgium, Croatia, China, Switzerland, Japan, and Spain.
- The Survey's analysis of trade data going back to 2001 reveals that 2013 witnessed the largest number of top exporters. Croatia surpassed the USD 100 million mark for the first time.
- In 2013, the eight top importers of small arms and light weapons (those with annual imports of at least USD 100 million) were (in descending order) the United States, Canada, Germany, the United Arab Emirates, Saudi Arabia, Australia, France, and Norway.
- The United States imported more than USD 2.4 billion of small arms, maintaining its record high since 2001.



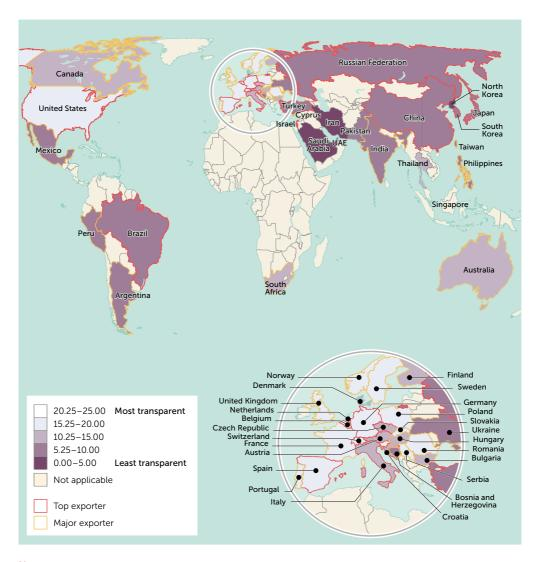
- The 2016 edition of the Transparency Barometer identifies Germany, the United Kingdom, and the Netherlands as the most transparent top and major small arms exporters. Iran, North Korea, Saudi Arabia, and the United Arab Emirates are the least transparent exporters.
- The average score in the 2016 Barometer is 11.16 out of 25 available points. This represents less than 50 per cent of a perfect score, suggesting much room for improvement still exists. As demonstrated again in this year's Barometer, information on export licences granted and refused remains especially scarce; of the countries under review, about one-half provided no information on approved licences, while almost twothirds did not report on the ones they denied.
- More than one-third of the countries under review improved their scores since the last edition of the Barometer. Among these, South Africa experienced the largest increase (+7.75 points), followed by Bosnia and Herzegovina with an increase of 4.25 points.



Note to the reader

The figures on the international small arms trade provided are based on an analysis of custom data that states provide voluntarily to UN Comtrade. UN Comtrade captures considerable levels of activity and contributes to important policy-relevant questions. This mechanism does not capture all activities as many states do not report on small arms transfers to UN Comtrade, or to do so only partially. If both an exporter and an importer of a specific transaction do not share any details of the transfer to UN Comtrade, the activity will not be picked up in this report. Moreover, some light weapons, light weapons ammunition, and accessories for small arms and light weapons are not discernible from the non-small arms trade that UN Comtrade tracks, and therefore are not covered in our analysis. Thus, the analysis is skewed toward documenting more transparent countries and underestimates the total value and extent of the global trade in small arms.

Map 1Small Arms Trade Transparency Barometer 2016, based on 2013 trade



Notes:

- 1. The 2016 Barometer includes any country that qualified as a major exporter at least once during the 2001–13 calendar years.
- 2. This map identifies top and major exporters in 2013. Top exporters are countries that are believed to have exported at least USD 100 million worth of small arms, light weapons, their parts, accessories, and ammunition in a calendar year; major exporters had annual exports worth at least USD 10 million.



SECTION 2 Transfers



Authorized transfers

The analysis of authorized transfers is based on the financial value of small arms² import and export activities registered at customs and reported by states to the United Nations Commodity Trade Statistics Database (UN Comtrade), as compiled by the Norwegian Initiative on Small Arms Transfers (NISAT, n.d.).³ Based on this data, top and major exporters (countries exporting at least USD 10 million in small arms annually) accounted for USD 5.8 billion worth of small arms exports in 2013. This figure represents a 17 per cent increase over the 2012 value, when USD 5 billion worth of small arms was traded.

Top and major exporters in 2013

Between 2012 and 2013, the number of top and major exporters increased slightly, from 38 to 40. The number of top exporters (exporting at least USD 100 million worth of small arms annually) rose to 16, compared to 13 in 2012. The top exporters in 2013 were, in descending order, the United States, Italy, Germany, Brazil, Austria,



TOP EXPORTERS

SMALL ARMS and LIGHT WEAPONS 2013

United States • Italy • Germany Brazil • Austria • South Korea Turkey • Russian Federation Czech Republic • Israel Belgium • Croatia • China Switzerland • Japan • Spain

The exports of the United States, Italy, and Germany alone represented almost 40 per cent of all 2013 exports.

......

South Korea, Turkey, the Russian Federation, the Czech Republic, Israel, Belgium, Croatia, China, Switzerland, Japan, and Spain (see Table 1).

In particular, Germany increased its exports by 18 per cent, from USD 472 million to USD 557 million, and thus joined the United States and Italy in the upper tier of exporters. The financial value of the small arms exports of states in this tier increased by 55 per cent from 2012 to 2013.

The new top exporters in 2013 were Croatia (whose exports increased from USD 88 million to USD 139 million), Israel (USD 89 million to 145 million), Spain (USD 89 million to USD 103 million), and Switzerland (USD 76 million to USD 107 million). In contrast, Norway became a major exporter, rather than a top exporter, as its exports dropped by 76 per cent, from USD 129 million to USD 31 million.

In 2013, four countries newly qualified as major exporters, with at least USD 10 million in annual exports, in comparison with 2012: Bosnia and Herzegovina (whose exports increased from USD 9 million to USD 10 million), Peru (USD 7 million to USD 11 million), Slovakia (USD 4 million to USD 12 million), and South Africa (USD 7 million to USD 21 million). This marks Peru's first appearance among major exporters, as revealed by the Small Arms Survey's analysis of NISAT's annual trade figures, which currently cover 2001–13.



In contrast, Denmark and Singapore dropped below the USD 10 million export threshold, as Danish exports declined from USD 11 million to USD 9 million between 2013 and 2012, while Singapore saw a decrease from USD 25 million to USD 4 million during the same period.

Table 1Exporters of small arms based on UN Comtrade, 2013, with transparency indicators

Category		Value (USD)	Ехр	orters (listed in de	scending order o	f value exported)		
Top exporters	Tier 1	≥500 million	3	United States	Italy	Germany		
	Tier 2	100–499 million	13	Brazil	Austria	South Korea	Turkey	Russian Federation
					Israel	Belgium		China
				Switzerland	Japan	Spain		
Major exporters	Tier 3 50-99 million Tier 4 10-49 million		8	Finland	France	Canada	United Kingdom	Mexico
		million		Serbia	India	Sweden		
				Portugal	Bulgaria	Philippines	Norway	Ukraine
			16	Hungary	Poland	Taiwan		South Africa
				Romania	Argentina	Slovakia	Cyprus	Peru
			Bosnia and Herzegovina					
		LEVEL 2 (15.25–20.	.00) LEVEL		.3 LEVEL 4 -15.00) (5.25-10.0			LEVEL 5 (0.00-5.00)

Sources: NISAT (n.d.); Small Arms Survey (2016b).

Note: Transparency indicators are based on Small Arms Trade Transparency Barometer 2016 scores

Exports of sporting and hunting firearms saw the largest value increase from 2012 to 2013: a growth of 19 per cent.

......

Overall, top and major exporters accounted for 82 per cent and 17 per cent of all international small arms transfers, respectively. The exports of the United States (USD 1.1 billion), Italy (USD 644 million), and Germany (USD 557 million) alone represented almost 40 per cent of all 2013 exports. The financial value of exports by top exporters increased by 24 per cent, from USD 3.9 billion to USD 4.8 billion, between 2012 and 2013, while the exports of major exporters decreased by 9 per cent, from USD 1.1 billion to USD 1 billion.

In terms of items traded, exports of sporting and hunting firearms saw the largest value increase from 2012 to 2013 (an increase of USD 208 million or 19 per cent), followed by small arms parts and components (an increase of USD 193 million or 30 per cent) and ammunition (an increase of USD 192 million or 10 per cent) (see Figure 1).

Top and major importers in 2013

In 2013, 57 countries qualified as top or major importers, with at least USD 10 million worth of imports annually (see Table 2). Compared to 2012, the number of countries increased by one.

The top importers, importing at least USD 100 million worth of small arms annually, were, in descending order, the United States, Canada, Germany, the United Arab


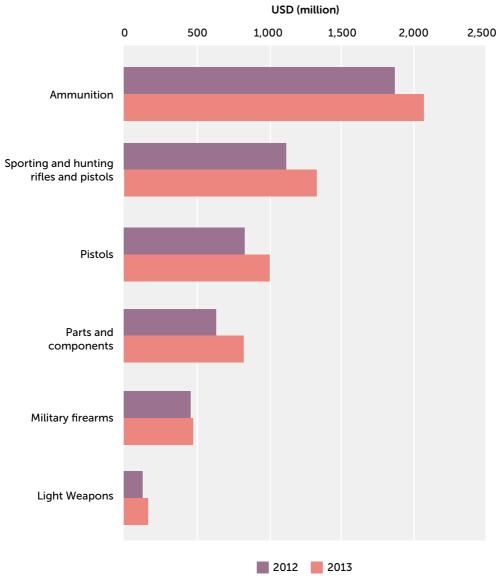


Figure 1Financial values of global small arms exports by category, 2012–13



Source: NISAT (n.d.)



TOP IMPORTERS

SMALL ARMS and LIGHT WEAPONS 2013

United States • Canada Germany • United Arab Emirates • Saudi Arabia Australia • France • Norway Emirates, Saudi Arabia, Australia, France, and Norway. Altogether, the value of small arms imported by the top importers increased by 23 per cent compared to 2012, from USD 3.0 billion to USD 3.8 billion. This increase is largely due to imports by the United States, which rose to USD 2.5 billion from USD 1.9 billion.

Table 2 Importers of small arms based on UN Comtrade, 2013

Category		Value (USD)	Importers (listed in descending order of value exported)					
Top importers	Tier 1	≥500 million	1	United States				
	Tier 2	100–499 million	7	Canada	Germany	United Arab Emirates	Saudi Arabia	Australia
				France	Norway			
Major importers	Tier 3	50-99 million	13	United Kingdom	Thailand	Russian Federation	Indonesia	Italy
				Turkey	Belgium	Malaysia	Mexico	Jordan
				Spain	Israel	Philippines		
	Tier 4	10–49 million	36	Austria	Lebanon	Denmark	Colombia	Switzerland
				Sweden	Portugal	Netherlands	Pakistan	South Africa
				Czech Republic	South Korea	Egypt	Poland	Slovakia
				Finland	New Zealand	Japan	Singapore	Ukraine
				Estonia	Kuwait	Kazakhstan	Chile	Qatar
				Guatemala	Brazil	Paraguay	Peru	Argentina
				Oman	Hungary	Iraq	Latvia	Sudan
				Dominican Republic				

Source: NISAT (n.d.)

In 2013 the small arms imports of top and major importers in Western Asia were worth 84 per cent more than in 2012.

......

The new top importers are Norway (whose imports increased from USD 64 million to USD 105 million between 2012 and 2013), Saudi Arabia (USD 54 million to USD 161 million), and the United Arab Emirates (USD 71 million to 168 million).

In contrast, the value of imports to Indonesia, the United Kingdom, and Thailand decreased by approximately 25 per cent, such that these countries moved from the top to the major importer category. From 2012 to 2013, imports fell from USD 111 million to USD 81 million in Indonesia, from USD 121 million to USD 91 million in the UK, and from USD 116 million to USD 88 million in Thailand.

Among new major importers, with at least USD 10 million worth of small arms imports in 2013, Qatar stands out with a dramatic increase, from USD 2 million to USD 16 million between 2012 and 2013. This rise follows a regional pattern. In 2013 the small arms imports of top and major importers in Western Asia were worth 84 per cent more than in 2012: the value rose from USD 342 million to USD 630 million.⁴

Top and major importers accounted for 95 per cent of the global trade in 2013: 63 per cent and 32 per cent, respectively. In 2013, the imports of the United States alone represented 42 per cent of all small arms imports.



GLOBAL TRADE

TOP AND MAJOR
IMPORTERS
ACCOUNTED FOR
95 PER CENT OF
THE GLOBAL TRADE
IN 2013



SECTION 3 Transparency





This section presents the 2016 edition of the Small Arms Trade Transparency Barometer. The Barometer assesses the transparency of top and major exporters—states that are believed to have exported at least USD 10 million worth of small arms and light weapons, including their parts, accessories, and ammunition, for at least one calendar year since 2001.

The assessment is based on information gathered from the following sources:

- national arms export reports;⁵
- the UN Register of Conventional Arms (UN Register);
- and UN Comtrade (NISAT, n.d.).

The Barometer measures the provision of arms export information, but it does not verify the accuracy of that information.



Introducing the revised Barometer

This edition institutes two changes in the Barometer. The first concerns the lag time for publishing the Barometer, while the second involves the inclusion of a new, subregional source of information, SEESAC's Regional Report on Arms Exports for South-east Europe.

The Small Arms Survey published previous editions of the Barometer approximately 18 months following the end of the year under review—the year in which licences were issued or denied, and in which deliveries or actual transfers took place. In part to accommodate production requirements for the Barometer, which appeared in the Small Arms Survey from 2004 to 2014, covering trade activities undertaken from 2002 to 2012, the methodology was designed to give states 12 months to release arms export information, in particular their annual export reports. While most states issued their reports within this time frame, the time lag for multilateral reporting instruments, such as the UN Register and the EU Annual Report, tended to be longer, posing the risk that Barometer scores might reflect incomplete data (Holtom, Pavesi, and Rigual, 2014, p. 131; Pavesi and Rigual, 2013, p. 181).

The new
Barometer
offers a more
complete
picture of
small arms
trade reporting
practices,
especially those
documented
in multilateral
instruments.



MOST TRANSPARENT

TOP and MAJOR SMALL ARMS EXPORTERS

Germany
United Kingdom
Netherlands

The 2016 Barometer reviews information on trade activities that states carried out in 2013 and made public during the course of the following calendar year (2014).⁶ In contrast to its predecessors, it also takes account of any global or regional report covering 2013 trade activities that was released within Barometer publication deadlines. In this way, the new Barometer offers a more complete picture of small arms trade reporting practices, especially those documented in multilateral instruments.

The **second change** in the
Barometer
relates to the
inclusion of
the Regional
Report on
Arms Exports
for South-east
Europe.

The second change in the Barometer relates to the inclusion of the Regional Report on Arms Exports, which is coordinated, compiled, and disseminated by SEESAC. Available to the public free of charge, the report gathers information on deliveries as well as licences that have been authorized and denied, as provided by Albania, Bosnia and Herzegovina, Croatia, the Former Yugoslav Republic of Macedonia, Montenegro, and Serbia. Of these countries, only Croatia, as a current EU member, contributes to the EU Annual Report; the others are or have applied to become candidates for EU membership. The SEESAC report reflects the desire of countries in the subregion to strengthen transparency and also to demonstrate their willingness and capacity to comply with the arms transfer obligations of EU Council Common Position 2008/944/CFSP (SEESAC, n.d.).

The 2016 Transparency Barometer

The 2016 Barometer evaluates the reporting practices of 49 countries⁷ (see Table 3). It identifies Germany, the United Kingdom, and the Netherlands as the most transparent major small arms exporters. The least transparent are Iran, North Korea, Saudi Arabia, and the United Arab Emirates, each of which scored zero points. The Netherlands is among the top three due to improvements in reporting through its monthly arms export reports, which now include new information on re-exports. For the first time since 2007, Switzerland has relinquished the top spot and is now the fifth most transparent exporter. Its lower score in comparison with previous years reflects less complete reporting to UN Comtrade and a lack of information on licence denials.

Other changes in the Barometer include the entry of Belgium (7th), Portugal (8th), Poland (9th), and Sweden (10th) into the top ten; these countries have replaced Norway (which is now 13th), Italy (16th), and Croatia (18th).



LEAST TRANSPARENT

TOP and MAJOR SMALL ARMS EXPORTERS

Iran North Korea Saudi Arabia United Arab Emirates Overall transparency increased slightly, with an average score of 11.01 out of 25 possible points compared to 10.88 for the previous edition of the Barometer.

More than one-third of the countries under review improved their scores since the previous edition of the Barometer:

- South Africa saw the largest increase in its score—a
 jump of 7.75 points—due to its adoption of a new
 reporting template, which includes the seven UN
 Register categories and a clearer description of
 transferred items.
- Bosnia and Herzegovina's score rose by 4.25 points based on its submission to the SEESAC Regional Report (SEESAC, 2015). This contribution includes new information on Bosnian export licences and actual exports. The country's score remains low, however, since, in contrast to all of the top scorers, it does not issue a national report.
- Portugal and Poland increased their scores by 4.00 and 2.25 points, respectively, as a result of the provision of basic information on export licences refused and, in the case of Portugal, new information on transit and transhipment.
- Taiwan improved its score by 2.75 points due to new information on exports and re-exports, as provided by its customs administration.
- Japan gained 2.25 points by submitting data on transfers of small arms ammunition to UN Comtrade.

Countries whose scores dropped significantly in the 2016 Barometer include Croatia (whose score decreased by 4.25 points), Norway (2.00 points), and Denmark (2.00 points). As a new member of the European Union, Croatia contributed to the EU Annual Report on arms exports for the first time; however, it lost points because its national export report for 2013 provided less detailed information on the values and quantities of small arms authorized for export and actually exported than did its previous reports.

Of the exporters under review, 49 per cent provided no information on licences granted while 61 per cent did not report on those they refused.

Overall transparency increased slightly, with an average score of 11.16 out of 25 possible points compared to 10.88 for the previous edition of the Barometer—a 2.6 per cent increase. Improvements in reporting were observed for 17 countries (35 per cent), while 20 (41 per cent) saw their scores decrease. In terms of specific practices, there were improvements in access to and consistency of reporting (+7 per cent), as well as in the clarity of information provided (+4 per cent), the comprehensiveness of data on small arms transfers, including re-exports and transit/transhipment (+11 per cent), and the provision of information on the denial of export licences (+16 per cent).



MOVING UP

MORE THAN ONE-THIRD OF COUNTRIES IMPROVED THEIR SCORES

Belgium • Portugal Poland • Sweden

ENTERED THE TOP TEN

Nevertheless, export authorizations remain the most opaque dimension of small arms reporting; 49 per cent of exporters provided no information on licences granted, while 61 per cent did not report on those they refused. This poor performance reflects the fact that a limited number of countries—26 of 49—produced a national arms export report on their 2013 trade activities. In contrast to UN Comtrade and UN Register submissions, these reports provide information on licences granted and refused.

Improvements in reporting were observed for **17 countries**.

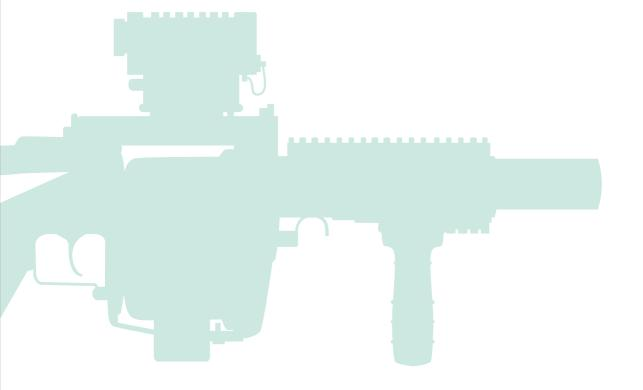


 Table 3

 Small Arms Trade Transparency Barometer 2016, covering major exporters*

	Total (25.00 max)	National report **/ Regional report***	UN Comtrade**	UN Register**	Timeliness (1.50 max)	Access and consistency (2.00 max)	Clarity (5.00 max)	Comprehensiveness (6.50 max)	Deliveries (4.00 max)	Licences granted (4.00 max)	Licences refused (2.00 max)
Germany	19.75	X/EU	×	×	1.50	1.50	4.25	4.00	3.50	3.50	1.50
United Kingdom	19.75	X/EU	×	×	1.50	2.00	4.50	5.25	3.50	1.50	1.50
Netherlands	19.25	X/EU	×	×	1.50	2.00	4.25	5.50	2.50	2.50	1.00
Serbia	19.00	X/SEE	×	×	1.50	1.50	3.75	4.75	3.50	2.50	1.50
Switzerland	18.75	×	×	×	1.50	1.50	3.75	4.75	2.50	4.00	0.75
Romania	17.50	X/EU	,	×	1.50	2.00	3.00	3.50	2.50	3.00	2.00
Belgium¹	16.75	X/EU	×	×	1.50	2.00	3.00	4.25	2.50	2.00	1.50
Portugal	16.75	X/EU	×	×	1.50	1.50	3.00	3.75	3.00	2.00	2.00
Poland	16.50	X/EU	×	×	1.50	1.50	3.50	4.00	2.50	1.50	2.00
Sweden	16.00	X/EU	×	×	1.50	1.50	3.75	4.50	2.50	1.50	0.75
France	15.75	X/EU	×	,	1.50	1.50	3.75	4.25	3.00	1.50	0.25
Slovakia	15.75	X/EU	×	×	1.50	1.50	2.50	3.75	3.00	1.50	2.00
Norway	15.25	×	×	×	1.50	1.50	4.25	3.75	3.50	0.00	0.75
Spain	15.25	X/EU	×	×	1.50	1.50	2.75	3.50	3.00	1.50	1.50
United States ²	15.25	×	×	×	1.50	1.50	2.75	4.50	3.00	2.00	0.00
Italy	15.00	X/EU	×	,	1.50	1.50	3.50	4.75	2.50	1.25	0.00
Finland	14.75	X/EU	X(12)	×	1.50	1.50	3.25	3.25	3.00	2.00	0.25
Croatia	13.00	X/EU/SEE	×	×	1.50	1.00	2.50	3.50	3.00	1.50	0.00
Czech Republic	12.75	X/EU	×	×	1.50	1.50	2.50	4.50	3.00	1.50	0.75
Denmark	12.75	X/EU	×	×	1.50	1.50	2.00	3.50	2.50	1.50	0.25
Bulgaria	12.50	X/EU	,	×	1.50	1.50	2.25	2.50	3.00	1.50	0.25
Australia	12.25		×	×	1.50	1.00	1.50	4.25	3.00	1.00	0.00

	Total (25.00	National report **/ Regional	UN Comtrade**	UN Register**	Timeliness	Access and consistency	Clarity (5 00 max)	Comprehensiveness	Deliveries (4 00 max)	Licences granted (4.00 max)	Licences refused (2.00 max)
Hungary	12.00	X/EU	×	×	1.50	1.50	1.50	3.00	2.50	1.50	0.50
Canada	11.25	×	×	X(12)	1.50	1.00	2.25	3.50	3.00	0.00	0.00
South Africa ³	11.25	×	1	×	1.50	1.00	1.50	3.25	4.00	0.00	0.00
Austria	10.25	EU	×	×	1.50	0.50	1.75	2.00	3.00	1.50	0.00
Thailand	10.25	1	×	ī	1.50	0.50	1.50	3.75	3.00	00.00	0.00
Russia	9.75		×	×	1.50	1.00	1.50	2.75	3.00	00.00	0.00
South Korea	9.75		×	×	1.50	1.00	1.50	3.25	2.50	00.00	0.00
Turkey	9.75		×	×	1.50	0.50	1.50	3.25	3.00	00.00	0.00
Japan	9.25		×	×	1.50	1.00	1.50	2.75	2.50	00.00	0.00
Mexico	8.75		×	×	1.50	1.00	1.50	2.25	2.50	0.00	0.00
Cyprus	8.25	EU	×	×	1.50	0.50	1.25	2.00	1.50	1.50	0.00
India	8.25	,	×	X(12)	1.50	0.50	1.50	2.25	2.50	0.00	0.00
Pakistan	8.25	,	×	X(12)	1.50	0.50	1.50	2.25	2.50	00.00	0.00
Philippines	8.25	1	×	ī	1.50	0.50	1.50	2.25	2.50	00.00	0.00
Argentina	8.00	,	×	×	1.50	1.00	1.50	1.50	2.50	00.00	0.00
Israel	7.75	1	×	,	0.50	0.50	1.50	3.25	2.00	0.00	0.00
Taiwan4	7.50	×	,	,	1.50	1.00	1.00	2.00	2.00	00.00	0.00
Brazil	7.00		×	×	1.50	0.50	1.00	1.50	2.50	00.00	0.00
China	7.00	1	×	×	1.50	0.50	1.00	1.50	2.50	00.00	0.00
Ukraine	6.75	×	1	×	1.50	1.50	0.75	1.00	2.00	00.00	0.00
Singapore	00.9	1	×	X(12)	1.50	0.50	1.00	1.00	2.00	00.00	0.00
Bosnia and Herzegovina	5.75	SEE	,	×	1.50	0.00	1.00	0.25	1.50	1.50	00.00
Peru	5.75	,	×	ī	1.50	0.50	1.00	1.25	1.50	00.00	0.00
Iran	0.00	1	r	ı	0.00	0.00	00.00	0.00	0.00	00.00	0.00
North Korea	0.00	1	т	T	0.00	0.00	0.00	0.00	0.00	00.00	0.00
Saudi Arabia	0.00	ı	1	1	0.00	0.00	0.00	0.00	0.00	0.00	0.00
United Arab Emirates	0.00	,	r		0.00	00:00	0.00	0.00	0.00	0.00	0.00

Note: The online version of the Transparency Barometer incorporates corrections that may affect states' scores and rankings. For this reason, the online version—rather than the printed one—should be considered definitive. See Small Arms Survey (n.d.).

- * Major exporters are countries that export—or are believed to export—at least USD 10 million worth of small arms, light weapons, their parts, accessories, and ammunition in a given year. The 2016 Barometer includes any country that qualified as a major exporter at least once during the 2001–13 calendar years.
- ** X indicates that a report was issued or submitted by the cut-off date; X(year) indicates that, as a report was not issued or submitted by the cut off-date, the county was evaluated on the basis of its most recent submission, covering activities for the year reported in brackets.
- *** The Barometer assesses information provided in the following regional reporting instruments: 1) the EU's Sixteenth Annual Report (CoEU, 2015), which reflects military exports carried out by EU member states in 2013 and appears as 'EU' in the Barometer, and 2) the SEESAC Regional Report (SEESAC, 2015), which compiles data on the 2013 trade of Southeastern and Eastern European exporters and appears as 'SEE' in the Barometer.

cy Scoring system

The scoring system for the 2016 Barometer is based on seven parameters: timeliness; access and consistency in reporting; clarity; comprehensiveness; and the level of detail provided on actual deliveries; licences granted; and licences refused. For more detailed information on the scoring guidelines, see Small Arms Survey (2016a).

Explanatory notes

- The 2016 Barometer is based on national and regional arms export reports that were made publicly available between 1 January 2013 and 31 January 2015. It also reflects information submitted by states to regional reporting mechanisms that were published after 31 January 2015, although the submission of this data does not receive points for timeliness.
- The 2016 Barometer takes account of national submissions to the UN Register from 1 January 2013 to 31 January 2015, as well as information states submitted to UN Comtrade on their 2013 exports up to and including 24 November 2014.
- The fact that the Barometer is based on multiple reporting mechanisms—international, regional, and national—works to the advantage of states that publish data at all levels. Barometer scores reflect the information provided to each of the reporting mechanisms. The same information is not credited twice, however.

Country-specific notes

- ¹ In addition to the national report issued by the Belgian federal government, each Belgian region (Brussels, Flanders, and Wallonia) reports separately on its arms exports.
- For the purposes of the Barometer, the US national report refers to the State Department report, issued pursuant to Section 655 of the Foreign Assistance Act on direct commercial sales, as well as the report on foreign military sales, which is prepared by the US Department of Defense.
- In the evaluation of South Africa's national report, the term 'conveyance' was interpreted to mean 'transit'.
- Data on Taiwan is provided by the Directorate General of the Customs Administration of Taiwan's Ministry of Finance (Taiwan, n.d.).





SECTION 4 Appendices



List of **Abbreviations**

NISAT Norwegian Initiative on Small Arms Transfers

SEESAC South Eastern and Eastern Europe Clearinghouse for the

Control of Small Arms and Light Weapons

UN Comtrade United Nations Commodity Trade Statistics Database

UN Register United Nations Register of Conventional Arms

Bibliography

- CoEU (Council of the European Union). 2015. Sixteenth Annual Report According to Article 8(2) of Council Common Position 2008/944/CFSP defining Common rules Governing Control of Exports of Military Technology and Equipment. 2015/C 103/01. 27 March. ">http://eur-lex.europa.eu/legal-content/EN/TXT/PDF/?uri=CELEX:52015XG0327(05)8from=EN>">http://eur-lex.europa.eu/legal-content/EN/TXT/PDF/?uri=CELEX:52015XG0327(05)8from=EN>">http://eur-lex.europa.eu/legal-content/EN/TXT/PDF/?uri=CELEX:52015XG0327(05)8from=EN>">http://eur-lex.europa.eu/legal-content/EN/TXT/PDF/?uri=CELEX:52015XG0327(05)8from=EN>">http://eur-lex.europa.eu/legal-content/EN/TXT/PDF/?uri=CELEX:52015XG0327(05)8from=EN>">http://eur-lex.europa.eu/legal-content/EN/TXT/PDF/?uri=CELEX:52015XG0327(05)8from=EN>">http://eur-lex.europa.eu/legal-content/EN/TXT/PDF/?uri=CELEX:52015XG0327(05)8from=EN>">http://eur-lex.europa.eu/legal-content/EN/TXT/PDF/?uri=CELEX:52015XG0327(05)8from=EN>">http://eur-lex.europa.eu/legal-content/EN/TXT/PDF/?uri=CELEX:52015XG0327(05)8from=EN>">http://eur-lex.europa.eu/legal-content/EN/TXT/PDF/?uri=CELEX:52015XG0327(05)8from=EN>">http://eur-lex.europa.eu/legal-content/EN/TXT/PDF/?uri=CELEX:52015XG0327(05)8from=EN/TXT/PDF/?uri=CELEX:52015XG0327(05)8from=EN/TXT/PDF/?uri=CELEX:52015XG0327(05)8from=EN/TXT/PDF/?uri=CELEX:52015XG0327(05)8from=EN/TXT/PDF/?uri=CELEX:52015XG0327(05)8from=EN/TXT/PDF/?uri=CELEX:52015XG0327(05)8from=EN/TXT/PDF/?uri=CELEX:52015XG0327(05)8from=EN/TXT/PDF/
- Holtom, Paul, Irene Pavesi, and Christelle Rigual. 2014. 'Trade Update: Transfers, Retransfers, and the ATT.' In Small Arms Survey. *Small Arms Survey 2014:*Women and Guns. Cambridge: Cambridge University Press, pp. 108–43.
- Marsh, Nicholas. 2005. Accounting Guns: The Methodology Used in Developing Data Tables for the Small Arms Survey. Unpublished background paper. Oslo: Norwegian Initiative on Small Arms Transfers, Peace Research Institute, Oslo. 14 November.
- NISAT (Norwegian Initiative on small Arms Transfers). n.d. NISAT Database on Small Arms Transfers: Researcher's Database. Oslo: NISAT, Peace Research Institute, Oslo. Accessed November 2015. http://nisat.prio.org/Trade-Database/ Researchers-Database/>
- Pavesi, Irene and Christelle Rigual. 2013. 'Trade Update: Authorized Small Arms Transfers.' In Small Arms Survey. *Small Arms Survey 2013: Everyday Dangers*. Cambridge: Cambridge University Press, pp. 179–85.
- SEESAC (South Eastern and Eastern Europe Clearinghouse for the Control of Small Arms and Light Weapons). 2015. *Regional Report on Arms Exports in 2013*. Belgrade: SEESAC. http://www.seesac.org/dl.php?n=Regional+Report+on+Arms+Exports+in+2013+-EN&f=res/files/publication/945.pdf

- —. n.d. 'Regional Reports on Arms Exports.' http://www.seesac.org/publication. php?l1=101>
- Small Arms Survey. 2016a. 'Guidelines for Scoring: The Small Arms Trade
 Transparency Barometer 2016.' http://www.smallarmssurvey.org/fileadmin/docs/Weapons_and_Markets/Tools/Transparency_barometer/SAS-Transparency-Barometer-Guidelines-2016.pdf
- —. 2016b. Small Arms Trade Transparency Barometer 2016: Sources. Unpublished background paper. Geneva: Small Arms Survey.
- n.d. 'Small Arms Trade Transparency Barometer: Online Interactive Tool.'http://www.smallarmssurvey.org/transparency-barometer.html
- Taiwan. n.d. 'Trade Statistics Search.' Taipei: Custom Administration, Ministry of Finance. https://portal.sw.nat.gov.tw/APGA/GA03E



INTERACTIVE MAP

ACCESS THE SMALL ARMS
TRADE TRANSPARENCY
BAROMETER 2016 ONLINE

www.smallarmssurvey.org/ transparency-barometer.html

Endnotes

- 1. The term 'small arms' is used to refer to small arms, light weapons, and their ammunition (as in 'the small arms trade') unless the context indicates otherwise, whereas the terms 'light weapons' and 'ammunition' refer specifically to those items.
- 2. The UN Comtrade commodity categories used in the analysis of the small arms trade are the following: 930100, 930120, 930190, 930200, 930320, 930330, 930510, 930520, 930521, 930529, 930621, and 930630. This list includes categories that were replaced by newer ones in the latest Harmonized Classification System, but that are still being used by some states in their reports to customs.
- 3. NISAT considers countries' self-reported exports as well as mirror data—imports reported by destination countries—to generate a single value by transaction; see Marsh (2005).
- 4. The top and major importers of small arms in this region are Iraq, Israel, Jordan, Kuwait, Lebanon, Oman, Qatar, Saudi Arabia, Turkey, and the United Arab Emirates. The financial value of imports for all these countries—except for Iraq and Oman—increased between 2012 and 2013.
- 5. These sources feature information that EU member states provided for inclusion in the EU Annual Report on military exports (CoEU, 2015) as well as contributions to the SEESAC Regional Report (SEESAC, 2015).

- 6. The new cut-off date for annual national reports is 13 months following the year of trade activities under review (that is, 31 January). An exception is made for regional reporting mechanisms. For more information, see Small Arms Survey (2016a).
- 7. Unlike previous editions, the 2016 Barometer uses only UN Comtrade data for pure small arms categories to determine if a country reached the USD 10 million threshold in any year since 2001. The exclusion of mixed—small arms/non-small arms—Comtrade categories from the assessment has caused the number of countries under review to drop from 55 (as in the 2013 and 2014 Barometers) to 49. The countries excluded were Colombia, Egypt, Greece, Lithuania, Luxembourg, Malawi, and Montenegro.

Online resources



Most Small Arms Survey publications are available for free download from our website at:

www.smallarmssurvey.org/publications



Many Small Arms Survey publications are available in languages other than English at:

www.smallarmssurvey.org/languages



A range of online tools concerning small arms and armed violence—including weapons identification and tracing resources, data-rich maps, and interactive guides—can be accessed at:

www.smallarmssurvey.org/tools



To receive regular email updates on publications and other news, sign up for eAlerts at:

www.smallarmssurvey.org/eAlerts

Follow the Small Arms Survey



www.facebook.com/SmallArmsSurvey



www.twitter.com/SmallArmsSurvey



www.smallarmssurvey.org/podcasts

Let us know what you think



We are keen to receive feedback on how Small Arms Survey research is used, and how we can improve our publications and other resources. Please fill out a short questionnaire at:

www.smallarmssurvey.org/feedback

Publications

Small Arms Survey

Small Arms Survey 2001: Profiling the Problem

Oxford University Press, 2001, ISBN 0-19-924671-8

Small Arms Survey 2002: Counting the Human Cost

Oxford University Press, 2002, ISBN 0-19-925173-8

Small Arms Survey 2003: Development Denied

Oxford University Press, 2003, ISBN 0-19-925175-4

Small Arms Survey 2004: Rights at Risk

Oxford University Press, 2004, ISBN 0-19-927334-8

Small Arms Survey 2005: Weapons at War

Oxford University Press, 2005, ISBN 0-19-928085-1

Small Arms Survey 2006: Unfinished Business

Oxford University Press, 2006, ISBN 0-19-929848-3

Small Arms Survey 2007: Guns and the City

Cambridge University Press, 2007, ISBN 978-0-521-70654-4

Small Arms Survey 2008: Risk and Resilience

Cambridge University Press, 2008, ISBN 978-0-521-70655-1

Small Arms Survey 2009: Shadows of War

Cambridge University Press, 2009, ISBN 978-0-521-70656-8

Small Arms Survey 2010: Gangs, Groups, and Guns

Cambridge University Press, 2010, ISBN 978-0-521-14684-5

Small Arms Survey 2011: States of Security

Cambridge University Press, 2011, ISBN 978-0-521-14686-9

Small Arms Survey 2012: Moving Targets

Cambridge University Press, 2012, ISBN 978-0-521-14687-6

Small Arms Transfer Control Measures and the Arms Trade Treaty: A Small Arms Survey Review (2007–10)

February 2012, ISBN 978-2-9700771-4-5 (compilation of ATT-relevant *Small Arms Survey* chapters)

Small Arms Survey 2013: Everyday Dangers

Cambridge University Press, 2013, ISBN 978-1-107-67244-4

Small Arms Survey 2014: Women and Guns

Cambridge University Press, 2014, ISBN 978-1-107-66177-6

Small Arms Survey 2015: Weapons and the World

Cambridge University Press, 2015, ISBN 978-1-107- 69067-7

Occasional Papers

- 1. Re-Armament in Sierra Leone: One Year After the Lome Peace Agreement by Eric Berman, December 2000 (also available in French)
- 2. Removing Small Arms from Society: A Review of Weapons Collection and Destruction Programmes
 - by Sami Faltas, Glenn McDonald, and Camilla Waszink, July 2001
- Legal Controls on Small Arms and Light Weapons in Southeast Asia by Katherine Kramer (with Nonviolence International Southeast Asia), July 2001

- 4. Shining a Light on Small Arms Exports: The Record of State Transparency by Maria Haug, Martin Langvandslien, Lora Lumpe, and Nic Marsh (with NISAT), January 2002
- 5. Stray Bullets: The Impact of Small Arms Misuse in Central America by William Godnick, with Robert Muggah and Camilla Waszink, November 2002 (also available in Spanish)
- 6. Politics from the Barrel of a Gun: Small Arms Proliferation and Conflict in the Republic of Georgia

by Spyros Demetriou, November 2002

- 7. Making Global Public Policy: The Case of Small Arms and Light Weapons by Edward Laurance and Rachel Stohl, December 2002
- **8. Small Arms in the Pacific**by Philip Alpers and Conor Twyford, March 2003
- **9. Demand, Stockpiles, and Social Controls: Small Arms in Yemen** by Derek B. Miller, May 2003 (also available in Arabic)
- 10. Beyond the Kalashnikov: Small Arms Production, Exports, and Stockpiles in the Russian Federation by Maxim Pyadushkin, with Maria Haug and Anna Matveeva, August 2003
- 11. In the Shadow of a Cease-fire: The Impacts of Small Arms Availability and Misuse in Sri Lanka

by Chris Smith, October 2003



Small Arms Survey 2015 Weapons and the World Yearbook



Global Burden of Armed Violence 2015 Every Body Counts Geneva Declaration 12. Small Arms in Kyrgyzstan: Post-revolutionary Proliferation

by S. Neil MacFarlane and Stina Torjesen, March 2007, ISBN 2-8288-0076-8, also in Kyrgyz and Russian (first printed as *Kyrgyzstan: A Small Arms Anomaly in Central Asia?*, by S. Neil MacFarlane and Stina Torjesen, February 2004) (also available in Kyrgyz)

13. Small Arms and Light Weapons Production in Eastern, Central, and Southeast Europe

by Yudit Kiss, October 2004, ISBN 2-8288-0057-1

14. Securing Haiti's Transition: Reviewing Human Insecurity and the Prospects for Disarmament, Demobilization, and Reintegration

by Robert Muggah, October 2005, updated, ISBN 2-8288-0066-0 (also available in French)

15. Silencing Guns: Local Perspectives on Small Arms and Armed Violence in Rural South Pacific Islands Communities

edited by Emile LeBrun and Robert Muggah, June 2005, ISBN 2-8288-0064-4

16. Behind a Veil of Secrecy: Military Small Arms and Light Weapons Production in Western Europe

by Reinhilde Weidacher, November 2005, ISBN 2-8288-0065-2

17. Tajikistan's Road to Stability: Reduction in Small Arms Proliferation and Remaining Challenges

by Stina Torjesen, Christina Wille, and S. Neil MacFarlane, November 2005, ISBN 2-8288-0067-9

- **18.** Demanding Attention: Addressing the Dynamics of Small Arms Demand by David Atwood, Anne-Kathrin Glatz, and Robert Muggah, January 2006, ISBN 2-8288-0069-5 (also available in French and Spanish)
- **19.** A Guide to the US Small Arms Market, Industry, and Exports, 1998–2004 by Tamar Gabelnick, Maria Haug, and Lora Lumpe, September 2006, ISBN 2-8288-0071-7
- 20. Small Arms, Armed Violence, and Insecurity in Nigeria: The Niger Delta in Perspective

by Jennifer M. Hazen with Jonas Horner, December 2007, 2-8288-0090-3

21. Crisis in Karamoja: Armed Violence and the Failure of Disarmament in Uganda's Most Deprived Region

by James Bevan, June 2008, ISBN 2-8288-0094-6

- **22.** Blowback: Kenya's Illicit Ammunition Problem in Turkana North District by James Bevan, June 2008, ISBN 2-8288-0098-9
- **23. Gangs of Central America: Causes, Costs, and Interventions** by Dennis Rodgers, Robert Muggah, and Chris Stevenson, May 2009, ISBN 978-2-940415-13-7
- **24.** Arms in and around Mauritania: National and Regional Security Implications by Stéphanie Pézard with Anne-Kathrin Glatz, June 2010, ISBN 978-2-940415-35-9 (also available in French)
- 25. Transparency Counts: Assessing State Reporting on Small Arms Transfers, 2001–08
 by Jasna Lazarevic, June 2010, ISBN 978-2-940415-34-2
- **26.** Confronting the Don: The Political Economy of Gang Violence in Jamaica by Glaister Leslie, November 2010, ISBN 978-2-940415-38-0
- 27. Safer Stockpiles: Practitioners' Experiences with Physical Security and Stockpile Management (PSSM) Assistance Programmes edited by Benjamin King, April 2011, ISBN 978-2-940415-54-0
- 28. Analysis of National Reports: Implementation of the UN Programme of Action on Small Arms and the International Tracing Instrument in 2009–10 by Sarah Parker, May 2011, ISBN 978-2-940415-55-7
- **29.** Blue Skies and Dark Clouds: Kazakhstan and Small Arms by Nicolas Florquin, Dauren Aben, and Takhmina Karimova, May 2012, ISBN 978-2-9700771-5-2 (also available in Kazakh and Russian)
- 30. The Programme of Action Implementation Monitor (Phase 1): Assessing Reported Progress by Sarah Parker with Katherine Green, August 2012, ISBN 978-2-9700816-2-3
- **31.** Internal Control: Codes of Conducts within Insurgent Armed Groups by Olivier Bangerter, November 2012, ISBN 978-2-9700816-8-5

32. Behind the Curve: New Technologies, New Control Challenges edited by Benjamin King and Glenn McDonald, February 2015, ISBN 978-2-940548-08-8

Special Reports

1. Humanitarianism Under Threat: The Humanitarian Impact of Small Arms and Light Weapons

by Robert Muggah and Eric Berman, commissioned by the Reference Group on Small Arms of the UN Inter-Agency Standing Committee, July 2001

- Small Arms Availability, Trade, and Impacts in the Republic of Congo by Spyros Demetriou, Robert Muggah, and Ian Biddle, commissioned by the International Organisation for Migration and the UN Development Programme, April 2002
- 3. Kosovo and the Gun: A Baseline Assessment of Small Arms and Light Weapons in Kosovo

by Anna Khakee and Nicolas Florquin, commissioned by the United Nations Development Programme, June 2003 (also available in Albanian and BCMS)

4. A Fragile Peace: Guns and Security in Post-conflict Macedonia by Suzette R. Grillot, Wolf- Christian Paes, Hans Risser, and Shelly O. Stoneman, commissioned by United Nations Development Programme, and co-published by the Bonn International Center for Conversion, SEESAC in Belgrade, and the Small Arms Survey, June 2004, ISBN 2-8288-0056-3



The Online Trade of Light Weapons in Libya Security Assessment in North Africa Dispatch



Regional Organizations and the UN Programme of Action on Small Arms Handbook 5. Gun-running in Papua New Guinea: From Arrows to Assault Weapons in the Southern Highlands

by Philip Alpers, June 2005, ISBN 2-8288-0062-8

6. La République Centrafricaine: Une étude de cas sur les armes légères et les conflits

by Eric G. Berman, published with financial support from UNDP, July 2006, ISBN 2-8288-0073-3

- 7. Small Arms in Burundi: Disarming the Civilian Population in Peacetime (Les armes legères au Burundi: après la paix, le défi du désarmement civil) by Stéphanie Pézard and Nicolas Florquin, co-published with Ligue Iteka with support from UNDP-Burundi and Oxfam-NOVIB, in English and French, August 2007, ISBN 2-8288-0080-6 ISSN 1661-4453
- 8. Quoi de neuf sur le front congolais ? Evaluation de base sur la circulation des armes légères et de petit calibre en République du Congo
 Par Robert Muggah et Ryan Nichols, publié avec le Programme des Nations
 Unies pour le Développement (PNUD)—République du Congo, décembre 2007, 2-8288-0089-X
- 9. Small Arms in Rio de Janeiro: The Guns, the Buyback, and the Victims by Pablo Dreyfus, Luis Eduardo Guedes, Ben Lessing, Antonio Rangel Bandeira, Marcelo de Sousa Nascimento, and Patricia Silveira Rivero, a study by the Small Arms Survey, Viva Rio, and ISER, December 2008, ISBN 2-8288-0102-0
- 10. Firearms-related Violence in Mozambique

A joint publication of the Ministry of the Interior of Mozambique, the World Health Organization—Mozambique, and the Small Arms Survey, June 2009, ISBN 978-2-940415-14-4

- 11. Small Arms Production in Brazil: Production, Trade, and Holdings by Pablo Dreyfus, Benjamin Lessing, Marcelo de Sousa Nascimento, and Júlio Cesar Purcena, a joint publication with Viva Rio and ISER, September 2010, ISBN 978-2-940415-40-3
- **12. Timor-Leste Armed Violence Assessment Final Report**edited by Robert Muggah and Emile LeBrun, a joint publication of ActionAid,
 AusAID, and the Small Arms Survey, October 2010, ISBN 978-2-940415-43-4

13. Significant Surpluses: Weapons and Ammunition Stockpiles in South-east Europe

by Pierre Gobinet, a study of the RASR Initiative, December 2011, ISBN 978-2-9700771-2-1

14. Enquête nationale sur les armes légères et de petit calibre en Côte d'Ivoire: les défis du contrôle des armes et de la lutte contre la violence armée avant la crise post-électorale

by Savannah de Tessières, a joint publication of the UNDP, the Commission Nationale de Lutte contre la Prolifération et la Circulation Illicite des Armes Légères et de Petit Calibre, Côte d'Ivoire, and the Small Arms Survey, April 2012, ISBN 978-2-9700771-7 6

15. Capabilities and Capacities: A Survey of South-east Europe's Demilitarization Infrastructure

by Pierre Gobinet, a joint publication of the Regional Approach for Stockpile Reduction, the US Department of State's Office of Weapons Removal and Abatement, and the Small Arms Survey, April 2012, ISBN 978-2-9700771-7-6

16. Availability of Small Arms and Perceptions of Security in Kenya: An Assessment

by Manasseh Wepundi, Eliud Nthiga, Eliud Kabuu, Ryan Murray, and Anna Alvazzi del Frate, a joint publication of the Kenya National Focus Point on Small Arms and Light Weapons and the Small Arms Survey, June 2012, in English and Kiswahili, ISBN 978-2-9700771-8-3

17. Security Provision and Small Arms in Karamoja: A Survey of Perceptions, by Kees Kingma, Frank Muhereza, Ryan Murray, Matthias Nowak, and Lilu Thapa, a joint publication of the Danish Demining Group and the Small Arms Survey, September 2012, ISBN 978-2-9700816-3-0

18. Costs and Consequences: Unplanned Explosions and Demilitarization in South-east Europe

by Jasna Lazarević, a joint publication of the Regional Approach for Stockpile Reduction, the US Department of State's Office of Weapons Removal and Abatement, and the Small Arms Survey, November 2012, ISBN 978-2-9700816-7-8

- 19. Making a Mark: Reporting on Firearms Marking in the RECSA Region by James Bevan and Benjamin King, a joint publication of Regional Centre on Small Arms in the Great Lakes Region, the Horn of Africa and Bordering States, and the Small Arms Survey; with support from the US Department of State's Office of Weapons Removal and Abatement, April 2013, ISBN 978-2-9700856-1-4
- 20. In Search of Lasting Security: An Assessment of Armed Violence in Nepal by Mihaela Racovita, Ryan Murray, and Sudhindra Sharma, a joint publication of Interdisciplinary Analysts and the Small Arms Survey / Nepal Armed Violence Assessment project; with support from Australian Aid, AusAID, May 2013, ISBN 978-2-9700856-3-8 (also available in Nepali)
- 21. Identifying Sources: Small-calibre Ammunition in Côte d'Ivoire by Holger Anders, a joint publication of the Small Arms Survey/Security Assessment North Africa project and the Integrated Embargo Monitoring Unit of the United Nations Operation in Coîte d'Ivoire, with support from the US State Department, the Ministry of Foreign Affairs of the Netherlands, the Royal Norwegian Ministry of Foreign Affairs, the Danish Ministry of Foreign Affairs, and the Swiss Federal Department of Foreign Affairs, June 2014, ISBN 978-2-940548-02-6 (also available in French)

Book Series

Armed and Aimless: Armed Groups, Guns, and Human Security in the ECOWAS Region

edited by Nicolas Florquin and Eric G. Berman, May 2005, ISBN 2-8288-0063-6

Armés mais désoeuvrés: Groupes armés, armes légères et sécurité humaine dans la région de la CEDEAO

edited by Nicolas Florquin and Eric Berman, co-published with GRIP, March 2006, ISBN 2-87291-023-9

Targeting Ammunition: A Primer

edited by Stéphanie Pézard and Holger Anders, co-published with CICS, GRIP, SEESAC, and Viva Rio, June 2006. ISBN 2-8288-0072-5

No Refuge: The Crisis of Refugee Militarization in Africa

edited by Robert Muggah, co-published with BICC, published by Zed Books, July 2006, ISBN 1-84277-789-0

Conventional Ammunition in Surplus: A Reference Guide

edited by James Bevan, published in cooperation with BICC, FAS, GRIP, and SEESAC, January 2008, ISBN 2-8288-0092-X

Afghanistan, Arms and Conflict: Armed groups, disarmament and security in a post-war society

by Michael Bhatia and Mark Sedra, April 2008, published by Routledge, ISBN 978-0-415-45308-0

Ammunition Tracing Kit: Protocols and Procedures for Recording Small-calibre Ammunition

Developed by James Bevan, June 2008, ISBN 2-8288-0097-0

Kit de Traçage des Munitions: Protocoles et Procédures de Signalement des Munitions de Petit Calibre

Developed by James Bevan, co-published with GRIP, June 2008, ISBN 2-8288-0097-0

The Central African Republic and Small Arms: A Regional Tinderbox

by Eric G. Berman with Louisa N. Lombard, December 2008, ISBN 2-8288-0103-9

La République Centrafricaine et les Armes Légères: Une Poudrière Régionale by Eric G. Berman with Louisa N. Lombard, co-published with GRIP, May 2009, ISBN 978-2-87291-027-4



Chambering the Next Round

Emergent Small-calibre Cartridge Technologies Working Paper



Diversion of Arms and Ammunition in Peace Operations

Observations based on Missions in Sudan and South Sudan

Research Note

Security and Post-Conflict Reconstruction: Dealing with fighters in the aftermath of war

edited by Robert Muggah, January 2009, published by Routledge, ISBN 978-0-415-46054-5

The Politics of Destroying Surplus Small Arms: Inconspicuous Disarmament edited by Aaron Karp, July 2009, published by Routledge, ISBN 978-0-415-49461-8

Primed and Purposeful: Armed Groups and Human Security Efforts in the Philippines

by Soliman M. Santos, Jr. and Paz Verdades M. Santos, with Octavio A. Dinampo, Herman Joseph S. Kraft, Artha Kira R. Paredes, and Raymond Jose G. Quilop, a joint publication of the South–South Network for Non-State Armed Group Engagement and the Small Arms Survey, April 2010, ISBN 978-2-940415-29-8

Controlling Small Arms: Consolidation, Innovation and Relevance in Research and Policy

edited by Peter Batchelor and Kai Michael Kenkel, January 2014, published by Routledge, ISBN 978-0-415-85649-2

Working Papers

- The Role of Small Arms During the 2003-2004 Conflict in Iraq by Riyadh Lafta, Les Roberts, Richard Garfield, and Gilbert Burnham, September 2005 (Web version only)
- 2. The Use and Perception of Weapons Before and After Conflict: Evidence from Rwanda

by Cécelle Meijer and Philip Verwimp, October 2005 (Web version only)

- 3. Islands of Safety in a Sea of Guns: Gun-free Zones in South Africa by Adèle Kirsten et al., January 2006
- How Many Weapons Are There in Cambodia?
 by Christina Wille, July 2006 (Web version only)

5. Avoiding Disarmament Failure: The Critical Link in DDR— An Operational Manual for Donors, Managers, and Practitioners

by Peter Swarbrick, February 2007

6. Trading Life, Trading Death: The Flow of Small Arms from Mozambique to Malawi

by Gregory Mthembu-Salter, January 2009

7. Surplus Arms in South America: A Survey

by Aaron Karp, a study by the Small Arms Survey in cooperation with the Conflict Analysis Resource Center (CERAC), August 2009 (also available in Spanish and Portuguese)

- 8. No Other Life: Gangs, Guns, and Governance in Trinidad and Tobago by Dorn Townsend, December 2009
- National Implementation of the United Nations Small Arms Programme of Action and the International Tracing Instrument: An Analysis of Reporting in 2009–10, Interim Version,

by Sarah Parker, June 2010

- Surveying Europe's Production and Procurement of Small Arms and Light Weapons Ammunition: The Cases of Italy, France, and the Russian Federation edited by Benjamin King, July 2010
- 11. In Transit: Gangs and Criminal Networks in Guyana

by Taylor Owen and Alexandre Grigsby, February 2012

12. After the Fall: Libya's Evolving Armed Groups

by Brian McQuinn, October 2012 (also available in Arabic)

13. Battering, Rape, and Lethal Violence: A Baseline of Information on Physical Threats against Women in Nairobi

by Claire Mc Evoy, December 2012

14. The US Firearms Industry: Production and Supply

by Jurgen Brauer, February 2013

15. Policing the Periphery: Opportunities and Challenges for Kenya Police Reserves

by Kennedy Mkutu and Gerald Wandera, March 2013

16. The Headstamp Trail: An Assessment of Small-calibre Ammunition Found in Libya,

by N.R. Jenzen-Jones, May 2013 (also available in Arabic)

- 17. On the Edge? Trafficking and Insecurity at the Tunisian–Libyan Border by Moncef Kartas, December 2013 (also available in Arabic and French)
- 18. Following the Headstamp Trail: An Assessment of Small-calibre Ammunition Documented in Syria

by N.R. Jenzen-Jones, April 2014 (also available in Arabic)

- **19.** Rogue Rocketeers: Artillery Rockets and Armed Groups by Matt Schroeder, July 2014.
- **20.** Politics by Other Means: Conflicting Interests in Libya's Security Sector by Wolfram Lacher and Peter Cole, October 2014 (also available in Arabic and Turkish)
- **21.** Secret Stockpiles: Arms Caches and Disarmament Efforts in Mozambique by Gary Littlejohn, September 2015
- 22. The Value of Hospital Data: Understanding and Preventing Intentional Injury in Liberia

by Lucie Collinson, Andrew Winnington, and Mary Vriniotis, January 2016

23. Chambering the Next Round: Emergent Small-calibre Cartridge Technologies

by N.R. Jenzen-Jones, February 2016



Dribs and Drabs

The Mechanics of Small Arms Trafficking from the United States Issue Brief



A Guide to the UN Small Arms Process

Handbooks

1. Regional Organizations and the UN Programme of Action on Small Arms (PoA)

by Eric G. Berman and Kerry Maze, June 2016 (first edition, August 2012), ISBN 978-2-9700816-5-4 (also available in French)

2. A Diplomat's Guide to the UN Small Arms Process: 2016 Update

by Sarah Parker and Marcus Wilson, June 2016 (first edition, August 2012), ISBN 978-2-940548-2 (also available in French)

3. Unplanned Explosions at Munitions Sites (UEMS): Excess Stockpiles as Liabilities rather than Assets

edited by Eric G. Berman and Pilar Reina, June 2014, ISBN 978-2-9700897-9-7

Issue Briefs

Issue Brief 1, December 2010

The Method behind the Mark: A Review of Firearm Marking Technologies

Issue Brief 2, April 2011

Scraping the Barrel: The Trade in Surplus Ammunition

Issue Brief 3. December 2011

Ammunition Marking: Current Practices and Future Possibilities

Issue Brief 4, March 2012

Weapons Tracing and Peace Support Operations: Theory or Practice? (also available in French)

Issue Brief 5, March 2012

Precedent in the Making: The UN Meeting of Governmental Experts

Issue Brief 6, April 2014

Excess Arms in South Sudan: Security Forces and Surplus Management

Issue Brief 7, June 2014

Implementation in Practice: National Points of Contact in the RECSA Region

Issue Brief 8, July 2014.

Feeding the Fire: Illicit Small Arms Ammunition in Afghanistan, Iraq, and Somalia

Issue Brief 9, August 2014

Fire and Forget: The Proliferation of Man-portable Air Defence Systems in Syria

Issue Brief 10, February 2015

From Replica to Real: An Introduction to Firearms Conversions

Issue Brief 11, February 2015

MANPADS Proliferation Reduction by Design: On Countermeasures and Kill Switches

Issue Brief 12, February 2015

One Meeting after Another: UN Process Update

Issue Brief 13, June 2105

What the National Report Reveals: Trends in UN PoA and ITI reporting

Issue Brief 14, July 2015

Documenting Small Arms and Light Weapons: A Basic Guide

Issue Brief 15, December 2015

Voicing Concern: Surveying People's Priorities in Violent Settings

Issue Brief 16, February 2016

Checks and Balances: Securing Small Arms during Peace Operations

Issue Brief 17. March 2016

Dribs and Drabs: The Mechanics of Small Arms Trafficking from the United States

Small Arms Survey Briefing Papers

Briefing Paper, August 2012

2012 and Beyond: Advocacy and Action in the UN Small Arms Process, by Jim McLay

Armed Actors Issue Briefs

Armed Actors Issue Brief 1, April 2013

Demobilization in the DRC: Armed Groups and the Role of Organizational Control

Armed Actors Issue Brief No. 2, May 2013

Ad Hoc Arsenals: PSSM Practices of Selected Non-state Actors

Armed Actors Issue Brief No. 3, May 2014

Evolving Traditional Practices: Managing Small Arms in the Horn of Africa and

Karamoja Cluster

Armed Violence Issue Briefs

Armed Violence Issue Brief 1, November 2012

Tracking National Homicide Rates: Generating Estimates Using Vital Registration Data (in collaboration with the Geneva Declaration Secretariat)

Armed Violence Issue Brief 2, December 2012

Political Conflict and Vulnerabilities: Firearms and Electoral Violence in Kenya (in collaboration with the Geneva Declaration Secretariat)

Armed Violence Issue Brief 3, October 2013

Geospatial Technologies and Crime: The Jamaican Experience (in collaboration with the Geneva Declaration Secretariat)

Armed Violence Issue Brief 4, September 2014

Handgun Ownership and Armed Violence in the Western Balkans (in collaboration with the Geneva Declaration Secretariat)

Regional Approach to Stockpile Reduction (RASR)

RASR Issue Brief 1, November 2010

South-East European Surplus Arms: State Policies and Practices (also available in Albanian and BCMS)

RASR Issue Brief 2, April 2012

Buy and Burn: Factoring Demilitarization into Ammunition Procurement (also available in Albanian, Bulgarian, and BCMS)

RASR Issue Brief 3, January 2013

Dynamic Disposal: An Introduction to Mobile and Transportable Industrial Ammunition Demilitarization Equipment (also available in Albanian, Bulgarian, and BCMS)

India Armed Violence Assessment (IAVA)

IAVA Issue Brief 1, September 2011

India's States of Armed Violence: Assessing the Human Cost and Political Priorities (also available in Hindi)

IAVA Issue Brief 2, September 2011

Mapping Murder: The Geography of Indian Firearm Fatalities (also available in Hindi)

IAVA Issue Brief 3, August 2012

A Heavy Hand: The Use of Force by India's Police (also available in Hindi)

IAVA Issue Brief 4, January 2014

Small Arms of the Indian State: A Century of Procurement and Production (also available in Hindi)

IAVA Issue Brief 5, October 2015

Unheard and Uncounted: Violence against Women in India

Lebanon Armed Violence Assessment (LAVA)

LAVA Issue Brief 1, May 2010

Security Provision in Southern Lebanon: Surveying Public Opinion

Liberia Armed Violence Assessment

Liberia Issue Brief 1, September 2011

A Legacy of War? Perceptions of Security in Liberia

Liberia Issue Brief 2, September 2011

Reading between the Lines: Crime and Victimization in Liberia

Liberia Issue Brief 3, September 2012

Peace without Security: Violence against Women and Girls in Liberia

Nepal Armed Violence Assessment

NAVA Issue Brief 1, May 2013

The Missing Middle: Examining the Armed Group Phenomenon in Nepal (also available in Nepali)

NAVA Issue Brief 2, May 2013

Legacies of War in the Company of Peace: Firearms in Nepal (also available in Nepali)

NAVA Issue Brief 3. November 2013

Risky Business? Crime and Security Perceptions in the Nepali Private Sector (also available in Nepali)

NAVA Issue Brief 4, November 2014

The Highway Routes: Small Arms Smuggling in Eastern Nepal

Security Assessment in North Africa

Security Assessment in North Africa Issue Brief 1, August 2014

Searching for Stability: Perceptions of Security, Justice, and Firearms in Libya (also available in Arabic)

Security Assessment in North Africa Issue Brief 2, June 2015

Missing Missiles: The Proliferation of Man-portable Air Defence Systems in North Africa (also available in Arabic)

Security Assessment in North Africa Issue Brief 3, July 2015

There and Back: Trajectories of North African Foreign Fighters in Syria

Timor-Leste Armed Violence Assessment (TLAVA)

TLAVA Issue Brief 1, October 2008

Dealing with the kilat: An historical overview of small arms availability and arms control in Timor-Leste

TLAVA Issue Brief 2, April 2009

Groups, gangs, and armed violence in Timor-Leste

TLAVA Issue Brief 3, June 2009

Electoral violence in Timor-Leste: Mapping incidents and responses

TLAVA Issue Brief 4. October 2009

Tracking violence in Timor-Leste: A sample of emergency room data, 2006-08

TLAVA Issue Brief 5, November 2009

After the guns fall silent: Sexual and gender-based violence in Timor-Leste

Yemen Armed Violence Assessment (YAVA)

YAVA Issue Brief 1, May 2010

Fault lines: Tracking Armed Violence in Yemen (also available in Arabic)

YAVA Issue Brief 2, October 2010

Under Pressure: Social violence over land and water in Yemen (also available in

Nepali)

Research Notes

Research Note 1, Weapons and Markets, January 2011

Man-Portable Air Defence Systems (MANPADS) (also available in Arabic, BCMS, and Bulgarian)

Research Note 2, Weapons and Markets, February 2011

Mortars

Research Note 3, Weapons and Markets, March 2011

Craft Production of Small Arms

Research Note 4, Armed Actors, March 2011

Private Security Companies' Firearms Stockpiles

Research Note 5, Weapons and Markets, April 2011

Heavy Machine Guns (including anti-aircraft guns)

Research Note 6, Weapons and Markets, May 2011 (revised June 2014)

Unplanned Explosions at Munitions Sites (also available in Albanian, BCMS, Bulgarian, French, Macedonian, Portuguese, Romanian, Russian, Slovenian, and Spanish)

Research Note 7, Weapons and Markets, June 2011

Anti-Materiel Rifles (also available in BCMS and Bulgarian)

Research Note 8, Weapons and Markets, July 2011

Less-lethal Weapons

Research Note 9, Armed Actors, September 2011

Estimating Civilian Owned Firearms (also available in Catalan and Spanish)

Research Note 10, Measures and Programmes, October 2011

The PoA: Review of National Reports (also available in Catalan and Spanish)

Research Note 11, Weapons and Markets, October 2011

Small Arms Transfers: Exporting States (also available in Catalan and Spanish)

Research Note 12, Weapons and Markets, November 2011

Small Arms Transfers: Importing States (also available in Catalan and Spanish)

Research Note 13, Armed Actors, January 2012

Regulating Armed Groups from Within: A Typology

Research Note 14, Armed Violence, February 2012

Femicide: A Global Problem (also available in Arabic)

Research Note 15, Measures and Programmes, March 2012

An Arms Trade Treaty: Will It Support or Supplant the PoA?

Research Note 16, Weapons and Markets, April 2012

Anti-tank Guided Weapons (also available in BCMS and Bulgarian)

Research Note 17, Armed Violence, May 2012

Armed Violence: Spotlight on Lethal Effects

Research Note 18, Armed Actors, June 2012

Armed Groups in Libya: Typology and Roles (also available in Arabic)

Research Note 19, Armed Violence, July 2012

Reducing Armed Violence, Enabling Development

Research Note 20, Weapons and Markets, August 2012

Assessing Transparency in Small Arms Exports: The Small Arms Trade Transparency Barometer

Research Note 21, Measures and Programmes, September 2012

Regional Organizations and the PoA (also available in French and Spanish)

Research Note 22, Weapons and Markets, October 2012

Pistols and Revolvers

Research Note 23, Armed Violence, November 2012

Urban Armed Violence

Research Note 24, Armed Actors, December 2012

Estimating Law Enforcement Firearms

Research Note 25, Weapons and Markets, January 2013

Military Assault Rifles

Research Note 26, Weapons and Markets, February 2013

Accessories for Small Arms and Light Weapons

Research Note 27, Armed Violence, March 2013

Armed Violence Monitoring Systems (also available in Arabic and Spanish)

Research Note 28, Measures and Programmes, April 2013

Lessons Learned from Weapon-marking Initiatives (also available in French)

Research Note 29, Armed Violence, May 2013

At War's End: Armed Violence in Nepal (also available in Nepali)

Research Note 30, Measures and Programmes, June 2013

The Arms Trade Treaty: A Step Forward in Small Arms Control? (also available in Arabic, French, and Spanish)

Research Note 31, Armed Actors, June 2013

Armed Groups' Holdings of Guided Light Weapons (also available in BCMS and Bulgarian)

Research Note 32, Armed Violence, July 2013

Non-lethal Firearm Violence (also available in French)

Research Note 33, Measures and Programmes, August 2013

Efficacy of Small Arms Control Measures and National Reporting: Learning from Africa (also available in Arabic, French, and Portuguese)

Research Note 34, Armed Actors, September 2013

Data Sources and the Estimation of Military-owned Small Arms

Research Note 35, Weapons and Markets, October 2013

Parts of Small Arms and Light Weapons

Research Note 36, Weapons and Markets, November 2013

Marking of Firearms and Ammunition

Research Note 37, Measures and Programmes, December 2013

Industrial Demilitarization of Conventional Ammunition (also available in BCMS and Bulgarian)

Research Note 38, Weapons and Markets, January 2014

Traditional Military Rifles

Research Note 39, Armed Violence, March 2014

Firearms and Violence in Honduras (also available in Spanish)

Research Note 40, Measures and Programmes, April 2014

The UEMS Incident Reporting Template (also available in Arabic, French, Portuguese, Russian, and Spanish)

Research Note 41, Measures and Programmes, May 2014

Taking Stock of Excess Stockpiles: UEMS in South-east Europe (also available in BCMS and Bulgarian)

Research Note 42, Weapons and Markets, June 2014.

Documenting Weapons in Situations of Armed Conflict: Methods and Trends

Research Note 43, Weapons and Markets, July 2014

Producers of Small Arms, Light Weapons, and Their Ammunition

Research Note 44, Armed Violence, August 2014

Firearm Suicides

Research Note 45, Armed Actor, September 2014

Women and Gun Ownership

Research Note 46, Weapons and Markets, October 2014

Countering Improvised Explosive Devices

Research Note 47, Armed Actors, December 2014

Armed Groups and Guided Light Weapons: 2014 Update with MENA Focus (also available in Arabic)

Research Note 48, Weapons and Markets, February 2015

Automatic Grenade Launchers

Research Note 49, Armed Violence, March 2015

Every Body Counts: Measuring Violent Deaths

Research Note 50, Armed Violence, March 2015

Reducing Illicit Arms Flows and the New Development Agenda

Research Note 51, Weapons and Markets, April 2015

Guided Mortar Systems

Research Note 52, Armed Actors, May 2015

Floating Armouries in the Indian Ocean

Research Note 53, Armed Actors, July 2015

Violent Deaths due to Legal Interventions

Research Note 54, Armed Actors, September 2015

Diversion of Arms and Ammunition in Peace Operations: Observations based on Missions in Sudan and South Sudan

Research Note 55, Weapons and Markets, December 2015

Recoilless Weapons

Research Note 56, Armed Actors, January 2016

Down, but Not Out: The FDLR in the Democratic Republic of the Congo

Research Note 57, May 2016

Measuring Illicit Arms Flows: SDG Target 16.4

Research Note 58. June 2016

A New Development Agenda: Bridging the Development-Security Divide

Security Assessment in North Africa 'Dispatches'

Dispatch No. 1, July 2013

FAL Rifles in Libya: A Guide to Data Gathering (also available in Arabic), by Damian Spleeters

Dispatch No. 2, December 2013

Small-calibre Ammunition in Libya: An Update (also available in Arabic), by N.R. Jenzen-Jones

Dispatch No. 3, February 2014

Libya's Fractious South and Regional Instability (also available in Arabic and Turkish), by Wolfram Lacher

Dispatch No. 4, April 2014

Foreign Jihadism in Syria: The Islamic State of Iraq and al-Sham (also available in Arabic), by Laurent Vinatier

Dispatch No. 5, January 2016

Syria's Armed Opposition: A Spotlight on the 'Moderates'

Geneva Declaration

Armed Violence Prevention and Reduction: A Challenge for Achieving the Millennium Development Goals

by Keith Krause and Robert Muggah, June 2008, published by the Geneva Declaration Secretariat

Global Burden of Armed Violence, by the Geneva Declaration Secretariat, September 2008

publish by the Geneva Declaration Secretariat, ISBN 978-2-8288-0101-4

Assessing Armed Violence in the Caucasus, Eastern Europe and South-Eastern Europe

by Jasna Lazarevic and Savannah de Tessières, 2008, published by the Geneva Declaration Secretariat

« L'insécurité est une autre guerre » : Analyse de la violence armée au Burundi, by Stéphanie Pézard and Savannah de Tessières, April 2009

published by the Geneva Declaration Secretariat, ISBN 978-2-940415-12-0

"Insecurity Is Also a War": An Assessment of Armed Violence in Burundi by Stéphanie Pézard and Savannah de Tessières, October 2009, published by the Geneva Declaration Secretariat, ISBN 978-2-940415-20-5

Understanding Violence: The Role of Injury Surveillance Systems in Africa by Diego E. Zavala and Jennifer M. Hazen, 2009, published by the Geneva Declaration Secretariat, ISBN 978-2-940415-21-2

Measuring and Monitoring Armed Violence: Goals, Targets, and Indicators by Elisa Gilgen, Keith Krause, and Robert Muggah, 2010, published by the Geneva Declaration Secretariat

Urban Violence in an Urban Village: A Case Study of Dili, Timor-Leste edited by Robert Muggah, 2010, published by the Geneva Declaration Secretariat, ISBN 978-2-940415-39-7

Tackling Violence against Women: From Knowledge to Practical Initiatives by Jennifer Milliken with Elisabeth Gilgen and Jasna Lazaravic, 2011, published by the Geneva Declaration Secretariat, ISBN 978-2-940415-75-5

Contributing Evidence to Programming: Armed Violence Monitoring Systems by Elisabeth Gilgen and Lauren Tracey, published by the Geneva Declaration Secretariat, 2011, ISBN 978-2-940415-78-6

Global Burden of Armed Violence 2011: Lethal Encountersby the Geneva Declaration Secretariat, 2011, published by Cambridge University Press, ISBN 978-1-107-60679-1

Working Against Violence: Promising Practices in Armed Violence Reduction and Prevention

by Paul Eavis, 2011, published by the Geneva Declaration Secretariat, ISBN 978-2-9700771-1-4

A Deadly Cycle: Ethno-Religious Conflict in Jos, Plateau State, Nigeria by Jana Krause, 2011, published by the Geneva Declaration Secretariat, ISBN 978-2-9700771-0-7

Guatemala en la Encrucijada: Panorama de una violencia transformada (Guatemala at the Crossroads: An Overview of Violence Transformed) edited by Jorge A. Restrepo and Alonso Tobón García, July 2012, ISBN 978-958-99146-2-5 (available in Spanish)

Inclusive Security, Inclusive Cities

by Emilia Frost and Matthias Nowak, 2014, published by the Geneva Declaration Secretariat (also available in French and Spanish)

Implementing the Geneva Declaration on Armed Violence and Development April 2014, published by the Geneva Declaration Secretariat

Instruments of Violence: Weapons Control Efforts to Reduce and Prevent Armed Violence

by Marcus Wilson, April 2014, published by the Geneva Declaration Secretariat (also available in French)

Surviving Armed Violence

by Mireille Widmer, April 2014, published by the Geneva Declaration Secretariat (also available in French and Spanish)

Global Burden of Armed Violence 2015: Every Body Counts

by the Geneva Declaration Secretariat, 2015, published by Cambridge University Press, ISBN 978-1-107-06993-0

Visit the Human Security Baseline Assessment (HSBA) for Sudan and South Sudan website for a list of HSBA Working Papers and Issue Briefs: http://www.smallarmssurveysudan.org

The Small Arms Survey's Trade Update identifies the world's top and major exporters and importers of small arms and light weapons, highlights significant recent changes in the trade, and presents the latest Small Arms Trade Transparency Barometer, which ranks key exporters from the most to the least transparent.

